
# Chalet Pont du Cam

Meribel | Sleeps 14



#### Fact Sheet

ADDRESS 816 Route de l'Altiport, Méribel-les-Allues, 73550 Les Allues

GPS CO-ORDINATES 45.400265 6.570339

NORMAL CAPACITY 14

SURFACE AREA 425m<sup>2</sup>

BEDROOMS 7 individually designed suites, each named after a famous Cambridge University

college. Plus Darwin, a single bedroom available on request (at additional cost)

BEDROOM 1 Queens Suite – Master twin or double with vaulted ceiling, en suite bathroom

featuring bath with integrated shower. Shared balcony access

BEDROOM 2 Emmanuel Suite – Twin or double with en suite bathroom featuring bath with

integrated shower. Shared balcony access

BEDROOM 3 Trinity Suite – Master twin or double with seating area, en suite bathroom featuring

bath with integrated shower. Shared balcony access

BEDROOM 4 Magdalene Suite – Master twin or double with seating area, en suite bathroom.

Shared balcony access

BEDROOM 5 Pembroke Suite – Twin or double bed with en suite bathroom. Shared balcony access

BEDROOM 6 Fitzwilliam Suite – Twin or double with en suite shower room. Private balcony

BEDROOM 7 Kings Suite – Master twin or double with vaulted ceiling and seating area, en suite

bathroom featuring bath with integrated shower. Private balcony

BEDROOM 8 Darwin – Single bedroom available on request (at additional cost)

SPA & WELLNESS 8-person hot tub

Bamford Spa massage/treatment room

Hammam

Gym with running machine, exercise bike, rowing machine and free weights

AUDIO-VISUAL Cinema room, Sonos music streaming in dining room and bar/living area. WiFi

throughout the property

TV CHANNELS Freesat

GAMES CONSOLES PS4 and Xbox One

EXTRAS Bar, pool table, cinema room, boot room

KITCHEN Full professional kitchen (not open to guests)

DOGS ALLOWED No

HAIRDRYERS Yes

BOOT DRYERS Yes

GLOVE DRYERS No

TIME TO SKIING 2 minute drive to Doron piste

TIME TO RESORT CENTRE 5 minute drive

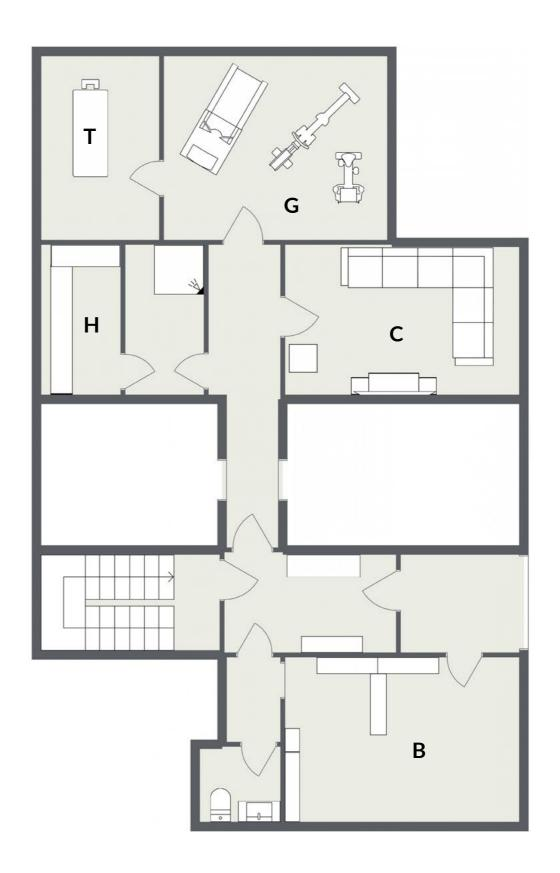
NEAREST AIRPORT Chambery (1.5 hours), Geneva (2 hours), Grenoble (2 hours 30 mins)

FLICKR GALLERY https://www.flickr.com/photos/boutiquechalet/albums/72157680197138600

3D TOUR https://my.matterport.com/show/?m=6Css6AedRW7&utm\_source=4

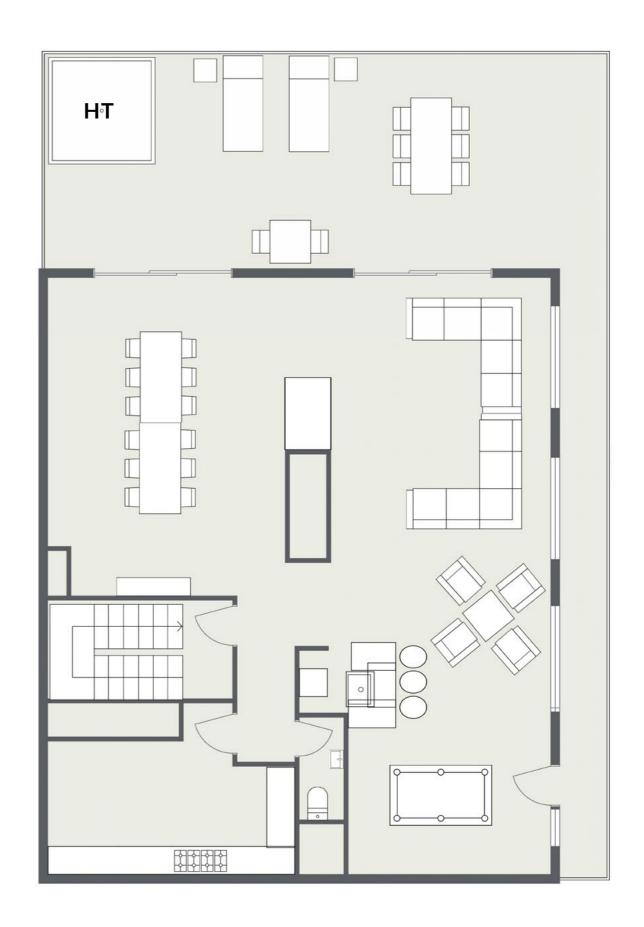
### Ground Floor

- Entrance hall
- Ski boot room with ski racks and boot warmers (B)
- Cinema/media room (C)
- Bamford Spa massage/treatment room (T)
- Hammam (H)
- Gym (G), with running machine, exercise bike, rowing machine, power plate and free weights



#### First Floor

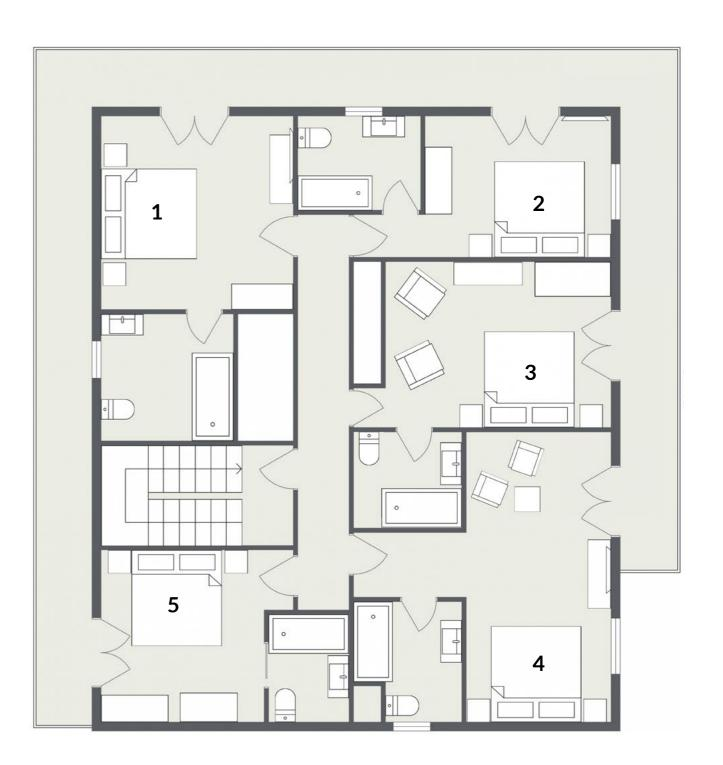
- Large open plan living area encompassing almost the entire first floor
- Feature wood burning fireplace with both a lounge area and separate seated area
- Champagne bar with pool table
- Dining area seating 14 guests
- Doors leading out to decked terrace and large 8-seater hot tub (HT)
- Stunning mountain views throughout



PONT DU CAM

#### Second Floor

- Queens Suite (1) Master twin or double with vaulted ceiling, en suite bathroom featuring bath with integrated shower. Shared balcony access
- Emmanuel Suite (2) Twin or double with en suite bathroom featuring bath with integrated shower. Shared balcony access
- Trinity Suite (3) Master twin or double with seating area, en suite bathroom featuring bath with integrated shower. Shared balcony access
- Magdalene Suite (4) Master twin or double with seating area, en suite bathroom featuring bath with integrated shower. Shared balcony access
- Pembroke Suite (5) Twin or double bed with en suite bathroom featuring bath with integrated shower. Shared balcony access



### Third Floor

- Fitzwilliam Suite (6) –Twin or double with en suite shower room. Private balcony
- Kings Suite (7) Master twin or double with vaulted ceiling and seating area, en suite bathroom featuring bath with integrated shower. Private balcony
- Darwin (8) Single bedroom available on request (at additional cost)



#### Bedrooms



BEDROOM 1 QUEENS SUITE

SLEEPS 2

BED SIZE Super-king

CAN SPLIT Yes

EN SUITE Yes, shower over bath

SPACE FOR COT Yes

EXTRA BED No



**EMMANUEL SUITE** 

SLEEPS 2

BED SIZE Super-king

CAN SPLIT Yes

EN SUITE Yes, shower over bath

SPACE FOR COT No

EXTRA BED No



BEDROOM 3 TRINITY SUITE

SLEEPS 2

BED SIZE Super-king

CAN SPLIT Yes

EN SUITE Yes, shower over bath

SPACE FOR COT Yes

EXTRA BED No



BEDROOM 4 MAGDALENE SUITE

SLEEPS

BED SIZE Super-king

CAN SPLIT Yes

EN SUITE Yes, shower over bath

SPACE FOR COT Yes

EXTRA BED Yes



BEDROOM 5 PEMBROKE SUITE

SLEEPS

BED SIZE Super-king

CAN SPLIT Ye

EN SUITE Yes, shower over bath

SPACE FOR COT No

EXTRA BED No



BEDROOM 6 FITZWILLIAM SUITE

SLEEPS

BED SIZE Super-king

CAN SPLIT Ye

EN SUITE Yes, shower

SPACE FOR COT No

EXTRA BED No

## Bedrooms



#### BEDROOM 7 KINGS SUITE

SLEEPS

BED SIZE Super-king

CAN SPLIT Ye

EN SUITE Yes, shower over bath

SPACE FOR COT Yes

EXTRA BED Yes



#### BEDROOM 8 DARWIN

SLEEPS

BED SIZE Single

CAN SPLIT n/a

EN SUITE Yes, shower

SPACE FOR COT No

EXTRA BED No